# **TECHNICAL DATA**

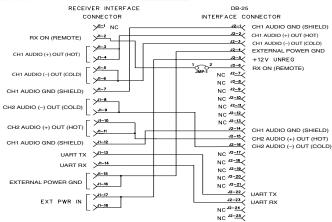
# **SR ADAPTERS**

# **For Camera Slot and Stand-alone Use**

#### **SRSUPER Unislot Camera Adapter Kit Contents**



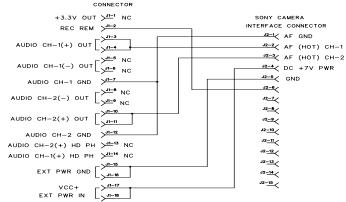
Adapter kit for Unislot® camera slots such as those provided on Ikegami® and Panasonic® cameras.\* Includes bezel, hardware and rear panel DB25 connector wired for power and audio connections.



## **SRSNY Sony Camera Adapter Kit Contents**



Adapter kit for Sony® camera slots,\* includes bezel, hardware, spare gasket and rear panel DB15 connector wired for power and audio connections.



#### **SRSUPER Adapter Mounting**



Thread two short screws through the recessed tabs on the adapter and slide it onto the receiver housing. Thread two short screws through the tabs on the receiver flange as shown.



On the opposite side, thread two long screws through the tabs on the receiver flange, then align them with the tabs on the adapter.



Slide the adapter up and tighten the retaining screws to secure it to the receiver flange.

# **SRSNY Adapter Mounting**

The smaller screws thread through the adapter and into the camera body. The larger screws mount the receiver flange to the adapter.

# Larger screws (4) attach receiver to the adapter



Smaller screws (4) attach the adapter to camera body

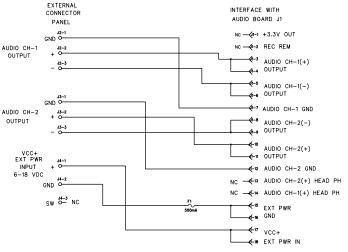
NOTE: If you are having difficulty inserting the receiver into the camera slot, try mounting the blue adapter plate to the camera first, then inserting the receiver.



#### **SREXT Adapter for Stand-alone Use**



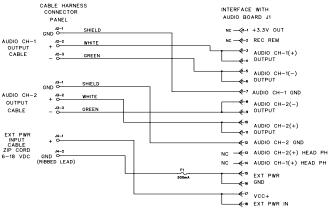
This kit includes an output and power panel with two TA3 male, balanced outputs and a power jack with a locking connector. A 6 foot power cable is included.



### **SRHARNESS Adapter for Stand-alone Use**



The two balanced audio outputs and the power cable are secured to the panel with rugged strain reliefs. Cables are 6 feet long and audio cables are shielded. No connectors are provided.



# **Installing Rear Panel Adapters**

Installation of the rear panel output/power adapters is the same for all models.



Panels are held in place by two phillips head screws on the sides of the housing.



Connections between the panel and main circuit board are made via miniature mating connectors.



Carefully align the mating connectors and gently slide the panel straight into the housing until the screw holes align with the housing.

# **Mating Power Connector Dimensions**



# **Replacement Screw Kits**

Replacement screw kits are available:



#### SRSNYSCREWKIT

Contains:

5 - #28863 (.45 x 11mm)

5 - #28864 (.50 x 11mm)

5 - #28869 (shortest)\*

\* For Housing

#### **SRUNISCREWKIT**

(also for SRSUPER adapter)

Contains:

3 - #28862 (.50 x 20.5mm)

5 - #28864 (.50 x 11mm)

3 - #28869 (shortest)\*

\* For Housing

UniSlot® is a trademark of Ikegami Tsushinki Co., Ltd.
Ikegami® is a registered trademark of Ikegami Tsushinki Co., Ltd.
Panasonic® is a registered trademark of Matsushita Electric Industrial Co., Ltd.
Sony® is a registered trademark of Sony Kabushiki Kaisha TA Sony Corporation.

# **Declaration of Conformity**

LECTROSONICS, INC. 581 Laser Road Rio Rancho, NM 87124 USA

Declare under our sole responsibility that the following product:

SRHARNESS Power/Audio Adapter for SR Receivers

to which this Declaration relates,

is in conformity with Directive 2011/65/EU of the European Parliament and of the Council of 8 June 2011 (RoHS Recast).

Robert Cunnings V.P. Engineering

Robert Cunning

Lectrosonics, Inc.

19 March 2013

# **Declaration of Conformity**

LECTROSONICS, INC. 581 Laser Road Rio Rancho, NM 87124 USA

Declare under our sole responsibility that the following product:

SRUNI Camera Slot Mounting Adapter

to which this Declaration relates,

Robert lunnings

is in conformity with Directive 2011/65/EU of the European Parliament and of the Council of 8 June 2011 (RoHS Recast).

Robert Cunnings V.P. Engineering Lectrosonics, Inc.

19 March 2013

#### **Declaration of Conformity**

LECTROSONICS, INC. 581 Laser Road Rio Rancho, NM 87124 USA

Declare under our sole responsibility that the following product:

SRSNY

Camera Slot Mounting Adapter

to which this Declaration relates,

is in conformity with Directive 2011/65/EU of the European Parliament and of the Council of 8 June 2011 (RoHS Recast).

Robert Cunnings V.P. Engineering Lectrosonics, Inc.

19 March 2013

#### **Declaration of Conformity**

LECTROSONICS, INC. 581 Laser Road Rio Rancho, NM 87124 USA

Declare under our sole responsibility that the following product:

**SREXT** 

Power/Audio Adapter for SR Receivers

to which this Declaration relates,

is in conformity with Directive 2011/65/EU of the European Parliament and of the Council of 8 June 2011 (RoHS Recast).

Robert Cunnings V.P. Engineering

Kolest lunnings

Lectrosonics, Inc.

19 March 2013

ROSONICS®